Teaching Great Poetry to Children: A Guide for Parents and Educators

Poetry is a powerful form of art that can spark children's imaginations, enrich their language skills, and foster a lifelong love of literature. When taught effectively, poetry can open children's minds to new perspectives, emotions, and ideas. This comprehensive guide will provide parents and educators with the tools and techniques they need to effectively teach great poetry to children, fostering their love of language, imagination, and the written word.



Rose, Where Did You Get That Red?: Teaching Great Poetry to Children by Kenneth Koch

★★★★ 4.7 out of 5

Language : English

File size : 4542 KB

Text-to-Speech : Enabled

Enhanced typesetting : Enabled

Word Wise : Enabled

Print length : 346 pages

Screen Reader : Supported



Why Teach Poetry to Children?

There are numerous benefits to teaching poetry to children, including:

Enhances Language Skills: Poetry is a rich source of vocabulary, grammar, and figurative language, which can significantly enhance children's language skills.

- Develops Imagination and Creativity: Poetry awakens children's imaginations, allowing them to explore different worlds, perspectives, and emotions.
- Fosters Critical Thinking Skills: Poetry requires children to think critically about language, meaning, and interpretation, developing their critical thinking abilities.
- Promotes Emotional Intelligence: Poetry helps children understand and express emotions, fostering their emotional intelligence and empathy.
- Cultivates a Love of Literature: By exposing children to great poetry
 at an early age, teachers and parents can cultivate a lifelong love of
 literature and the written word.

How to Teach Great Poetry to Children

1. Start with the Right Poems

When selecting poems for children, consider their age, interests, and developmental stage. Choose poems that are engaging, accessible, and spark their curiosity. Start with shorter poems and gradually introduce longer, more complex poems as children grow older.

2. Create a Positive and Engaging Environment

Create a welcoming and enthusiastic environment where children feel comfortable exploring and discussing poetry. Use a variety of techniques to engage children, such as reading aloud with expression, using props or costumes, and encouraging them to participate in discussions and activities.

3. Focus on Meaning and Interpretation

Help children understand the meaning and message of the poem by discussing its language, imagery, and structure. Encourage them to share their interpretations and make connections to their own experiences and emotions.

4. Encourage Creativity and Expression

In addition to reading and analyzing poetry, encourage children to create their own poems. Provide them with opportunities to write, recite, and perform poetry, fostering their creativity and self-expression.

Resources and Lesson Plans for Teaching Poetry to Children Resources for Finding Great Poetry for Children:

- Poetry Foundation: Poetry for Children
- Poetry4Kids
- Jack and Jill Magazine: Poetry for Children

Lesson Plans for Teaching Poetry to Children:


- Education.com: Poetry for Elementary Students
- ReadWriteThink: Entryway to Poetry
- Teachers Pay Teachers: Poetry Unit for Elementary Students

Tips for Engaging Children with Poetry

- Read aloud with expression and enthusiasm.
- Use props and costumes to bring poems to life.

- Encourage children to participate in discussions and activities.
- Create a poetry corner or display area in the classroom or home.
- Host poetry readings or workshops to foster a sense of community and appreciation for poetry.

Teaching great poetry to children is a rewarding and transformative experience that can ignite their love of language, imagination, and the written word. By following these tips and utilizing the resources and lesson plans provided, parents and educators can effectively engage children with poetry, fostering their development as readers, writers, and lifelong learners. Remember, the goal is not only to teach children about poetry but to inspire them to embrace the beauty and power of words.



Rose, Where Did You Get That Red?: Teaching Great Poetry to Children by Kenneth Koch

★★★★★ 4.7 out of 5

Language : English

File size : 4542 KB

Text-to-Speech : Enabled


Enhanced typesetting : Enabled

Word Wise : Enabled

Print length : 346 pages


Screen Reader : Supported





James Wade's Captivating Tale: Delving into the Second Chapter

In the heart of a realm where the veil between reality and imagination blurs, we embark once more on the extraordinary journey of James Wade. Having escaped the clutches of...



The Heart Wrenching Gripping Story Of Mother Daughter Bond That Could Not Be

The bond between a mother and daughter is one of the most powerful and enduring bonds in the world. It is a bond that is forged in love and...